

www.mkdiamond.com

MK-101 Pro24 JCS OWNER'S MANUAL OPERATING INSTRUCTIONS

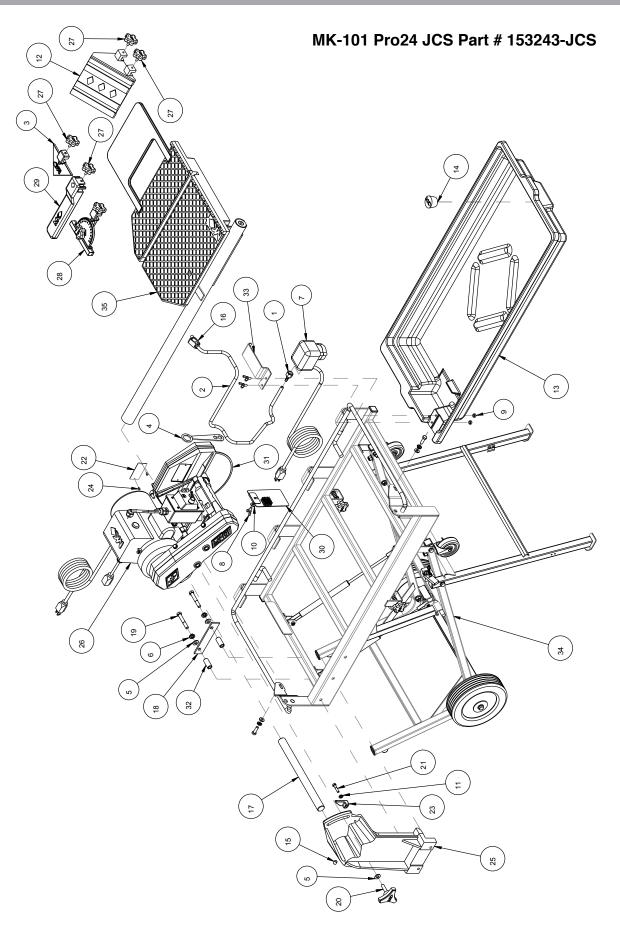


Revision 201 06.2013

Manual Part #162059

Caution: Read all safety and operating instructions before using this equipment. This parts list **MUST** accompany the equipment at all times.

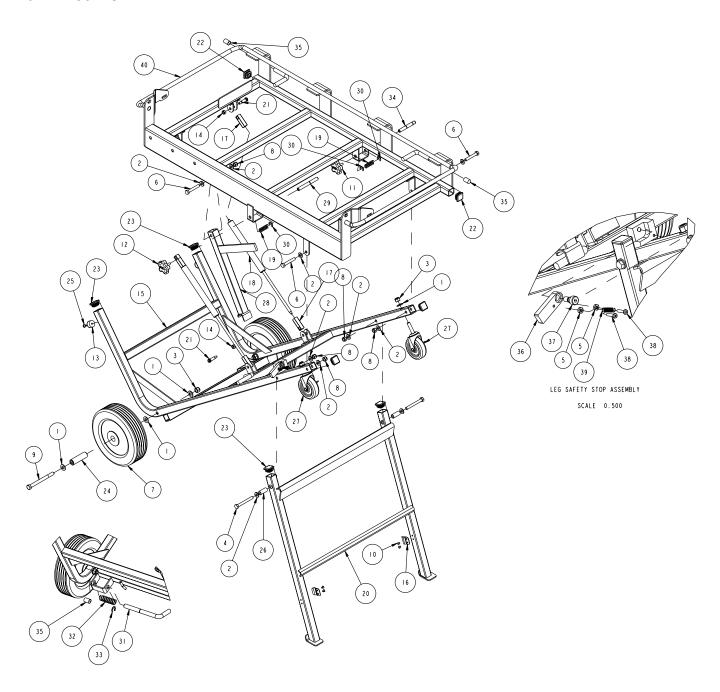




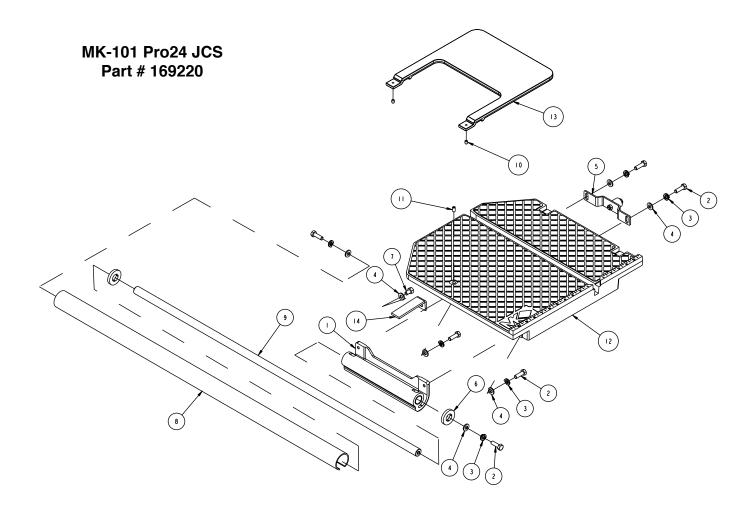
1 FITTING, PLASTIC, 1/4 FNPT X 1/4 BARB 128397 1 2 HOSE, VINYL, 1/4 X 3/8 TSAW 132951 1 3 CASTING, ACC DUAL FLAT-COMP 134577 1 4 WRENCH, TILESAW, 15/16 CSD END 134684 1 5 WASHER, FLAT, SAE, 3/8 150923 3 6 WASHER, LOCK, SPLIT, 3/8 150925 3 7 PUMP, WATER 115V/60HZ UL/CSA 151271 1 8 SCREW, WING, 1/4 - 20 X 1/2 151888 3 9 NUT, HEX, 1/4 - 20 151893 2 10 WASHER, 1/4 SPLIT COCK 152591 2 11 WASHER, 1/4 SPLIT COCK 152591 2 12 CASTING, ACC BULLNOSE LRG - COMP 153201 1 13 PAN, WATER 153262 1 14 PLUG, RBBR DRAIN W/O HOLE 153439 1 15 SCREW, SET, SOC, CUPT, 3/8 - 16 X 1/2 153710 1 16 CLAMP, HOSE 1/2 - 3/4 154394 1 17 SHA
3 CASTING, ACC DUAL FLAT-COMP 134577 1 4 WRENCH, TILESAW, 15/16 CSD END 134684 1 5 WASHER, FLAT, SAE, 3/8 150923 3 6 WASHER, LOCK, SPLIT, 3/8 150925 3 7 PUMP, WATER 115V/60HZ UL/CSA 151271 1 8 SCREW, WING, 1/4 - 20 X 1/2 151888 3 9 NUT, HEX, 1/4 - 20 151893 2 10 WASHER, 1/4 SAE FLAT 151915 1 11 WASHER, 1/4 SPLIT COCK 152591 2 12 CASTING, ACC BULLNOSE LRG - COMP 153201 1 13 PAN, WATER 153262 1 14 PLUG, RBBR DRAIN W/O HOLE 153439 1 15 SCREW, SET, SOC, CUPT, 3/8 - 16 X 1/2 153710 1 16 CLAMP, HOSE 1/2 - 3/4 154394 1 17 SHAFT, 12.88 PIVOT 155530 1 18 PLATE, PRESSURE 155671 1 19 SCREW, 3/8 - 16 X 1/2 HEX HEAD CAP
4 WRENCH, TILESAW, 15/16 CSD END 134684 1 5 WASHER, FLAT, SAE, 3/8 150923 3 6 WASHER, LOCK, SPLIT, 3/8 150925 3 7 PUMP, WATER 115V/60HZ UL/CSA 151271 1 8 SCREW, WING, 1/4 - 20 X 1/2 151888 3 9 NUT, HEX, 1/4 - 20 151893 2 10 WASHER, 1/4 SAE FLAT 151915 1 11 WASHER, 1/4 SPLIT COCK 152591 2 12 CASTING, ACC BULLNOSE LRG - COMP 153201 1 13 PAN, WATER 153262 1 14 PLUG, RBBR DRAIN W/O HOLE 153439 1 15 SCREW, SET, SOC, CUPT, 3/8 - 16 X 1/2 153710 1 16 CLAMP, HOSE 1/2 - 3/4 154394 1 17 SHAFT, 12.88 PIVOT 155530 1 18 PLATE, PRESSURE 155671 1 19 SCREW, 3/8 - 16 X 1/2 HEX HEAD CAP 156030 2 20 KNOB, TRI PLASTIC MK-660 1 - 1/2 156770-02 1 21 SCREW, HEX HD 1/4_20
5 WASHER, FLAT, SAE, 3/8 150923 3 6 WASHER, LOCK, SPLIT, 3/8 150925 3 7 PUMP, WATER 115V/60HZ UL/CSA 151271 1 8 SCREW, WING, 1/4 - 20 X 1/2 151888 3 9 NUT, HEX, 1/4 - 20 151893 2 10 WASHER, 1/4 SAE FLAT 151915 1 11 WASHER, 1/4 SPLIT COCK 152591 2 12 CASTING, ACC BULLNOSE LRG - COMP 153201 1 13 PAN, WATER 153262 1 14 PLUG, RBBR DRAIN W/O HOLE 153439 1 15 SCREW, SET, SOC, CUPT, 3/8 - 16 X 1/2 153710 1 16 CLAMP, HOSE 1/2 - 3/4 154394 1 17 SHAFT, 12.88 PIVOT 155530 1 18 PLATE, PRESSURE 155671 1 19 SCREW, 3/8 - 16 X 1/2 HEX HEAD CAP 156030 2 20 KNOB, TRI PLASTIC MK-660 1 - 1/2 156770-02 1 21 SCREW, HEX HD 1/4_20
6 WASHER, LOCK, SPLIT, 3/8 150925 3 7 PUMP, WATER 115V/60HZ UL/CSA 151271 1 8 SCREW, WING, 1/4 - 20 X 1/2 151888 3 9 NUT, HEX, 1/4 - 20 151893 2 10 WASHER, 1/4 SAE FLAT 151915 1 11 WASHER, 1/4 SPLIT COCK 152591 2 12 CASTING, ACC BULLNOSE LRG - COMP 153201 1 13 PAN, WATER 153262 1 14 PLUG, RBBR DRAIN W/O HOLE 153439 1 15 SCREW, SET, SOC, CUPT, 3/8 - 16 X 1/2 153710 1 16 CLAMP, HOSE 1/2 - 3/4 154394 1 17 SHAFT, 12.88 PIVOT 155530 1 18 PLATE, PRESSURE 155671 1 19 SCREW, 3/8 - 16 X 1/2 HEX HEAD CAP 156030 2 20 KNOB, TRI PLASTIC MK-660 1 - 1/2 156770-02 1 21 SCREW, HEX HD 1/4_20 X 1-1/4 157145 1
7 PUMP, WATER 115V/60HZ UL/CSA 151271 1 8 SCREW, WING, 1/4 - 20 X 1/2 151888 3 9 NUT, HEX, 1/4 - 20 151893 2 10 WASHER, 1/4 SAE FLAT 151915 1 11 WASHER, 1/4 SPLIT COCK 152591 2 12 CASTING, ACC BULLNOSE LRG - COMP 153201 1 13 PAN, WATER 153262 1 14 PLUG, RBBR DRAIN W/O HOLE 153439 1 15 SCREW, SET, SOC, CUPT, 3/8 - 16 X 1/2 153710 1 16 CLAMP, HOSE 1/2 - 3/4 154394 1 17 SHAFT, 12.88 PIVOT 155530 1 18 PLATE, PRESSURE 155671 1 19 SCREW, 3/8 - 16 X 1/2 HEX HEAD CAP 156030 2 20 KNOB, TRI PLASTIC MK-660 1 - 1/2 156770-02 1 21 SCREW, HEX HD 1/4_20 X 1-1/4 157145 1
8 SCREW, WING, 1/4 - 20 X 1/2 151888 3 9 NUT, HEX, 1/4 - 20 151893 2 10 WASHER, 1/4 SAE FLAT 151915 1 11 WASHER, 1/4 SPLIT COCK 152591 2 12 CASTING, ACC BULLNOSE LRG - COMP 153201 1 13 PAN, WATER 153262 1 14 PLUG, RBBR DRAIN W/O HOLE 153439 1 15 SCREW, SET, SOC, CUPT, 3/8 - 16 X 1/2 153710 1 16 CLAMP, HOSE 1/2 - 3/4 154394 1 17 SHAFT, 12.88 PIVOT 155530 1 18 PLATE, PRESSURE 155671 1 19 SCREW, 3/8 - 16 X 1/2 HEX HEAD CAP 156030 2 20 KNOB, TRI PLASTIC MK-660 1 - 1/2 156770-02 1 21 SCREW, HEX HD 1/4_20 X 1-1/4 157145 1
9 NUT, HEX, 1/4 - 20 151893 2 10 WASHER, 1/4 SAE FLAT 151915 1 11 WASHER, 1/4 SPLIT COCK 152591 2 12 CASTING, ACC BULLNOSE LRG - COMP 153201 1 13 PAN, WATER 153262 1 14 PLUG, RBBR DRAIN W/O HOLE 153439 1 15 SCREW, SET, SOC, CUPT, 3/8 - 16 X 1/2 153710 1 16 CLAMP, HOSE 1/2 - 3/4 154394 1 17 SHAFT, 12.88 PIVOT 155530 1 18 PLATE, PRESSURE 155671 1 19 SCREW, 3/8 - 16 X 1/2 HEX HEAD CAP 156030 2 20 KNOB, TRI PLASTIC MK-660 1 - 1/2 156770-02 1 21 SCREW, HEX HD 1/4_20 X 1-1/4 157145 1
10 WASHER, 1/4 SAE FLAT 151915 1 11 WASHER, 1/4 SPLIT COCK 152591 2 12 CASTING, ACC BULLNOSE LRG - COMP 153201 1 13 PAN, WATER 153262 1 14 PLUG, RBBR DRAIN W/O HOLE 153439 1 15 SCREW, SET, SOC, CUPT, 3/8 - 16 X 1/2 153710 1 16 CLAMP, HOSE 1/2 - 3/4 154394 1 17 SHAFT, 12.88 PIVOT 155530 1 18 PLATE, PRESSURE 155671 1 19 SCREW, 3/8 - 16 X 1/2 HEX HEAD CAP 156030 2 20 KNOB, TRI PLASTIC MK-660 1 - 1/2 156770-02 1 21 SCREW, HEX HD 1/4_20 X 1-1/4 157145 1
11 WASHER, 1/4 SPLIT COCK 152591 2 12 CASTING, ACC BULLNOSE LRG - COMP 153201 1 13 PAN, WATER 153262 1 14 PLUG, RBBR DRAIN W/O HOLE 153439 1 15 SCREW, SET, SOC, CUPT, 3/8 - 16 X 1/2 153710 1 16 CLAMP, HOSE 1/2 - 3/4 154394 1 17 SHAFT, 12.88 PIVOT 155530 1 18 PLATE, PRESSURE 155671 1 19 SCREW, 3/8 - 16 X 1/2 HEX HEAD CAP 156030 2 20 KNOB, TRI PLASTIC MK-660 1 - 1/2 156770-02 1 21 SCREW, HEX HD 1/4_20 X 1-1/4 157145 1
12 CASTING, ACC BULLNOSE LRG - COMP 153201 1 13 PAN, WATER 153262 1 14 PLUG, RBBR DRAIN W/O HOLE 153439 1 15 SCREW, SET, SOC, CUPT, 3/8 - 16 X 1/2 153710 1 16 CLAMP, HOSE 1/2 - 3/4 154394 1 17 SHAFT, 12.88 PIVOT 155530 1 18 PLATE, PRESSURE 155671 1 19 SCREW, 3/8 - 16 X 1/2 HEX HEAD CAP 156030 2 20 KNOB, TRI PLASTIC MK-660 1 - 1/2 156770-02 1 21 SCREW, HEX HD 1/4_20 X 1-1/4 157145 1
13 PAN, WATER 153262 1 14 PLUG, RBBR DRAIN W/O HOLE 153439 1 15 SCREW, SET, SOC, CUPT, 3/8 - 16 X 1/2 153710 1 16 CLAMP, HOSE 1/2 - 3/4 154394 1 17 SHAFT, 12.88 PIVOT 155530 1 18 PLATE, PRESSURE 155671 1 19 SCREW, 3/8 - 16 X 1/2 HEX HEAD CAP 156030 2 20 KNOB, TRI PLASTIC MK-660 1 - 1/2 156770-02 1 21 SCREW, HEX HD 1/4_20 X 1-1/4 157145 1
14 PLUG, RBBR DRAIN W/O HOLE 153439 1 15 SCREW, SET, SOC, CUPT, 3/8 - 16 X 1/2 153710 1 16 CLAMP, HOSE 1/2 - 3/4 154394 1 17 SHAFT, 12.88 PIVOT 155530 1 18 PLATE, PRESSURE 155671 1 19 SCREW, 3/8 - 16 X 1/2 HEX HEAD CAP 156030 2 20 KNOB, TRI PLASTIC MK-660 1 - 1/2 156770-02 1 21 SCREW, HEX HD 1/4_20 X 1-1/4 157145 1
15 SCREW, SET, SOC, CUPT, 3/8 - 16 X 1/2 153710 1 16 CLAMP, HOSE 1/2 - 3/4 154394 1 17 SHAFT, 12.88 PIVOT 155530 1 18 PLATE, PRESSURE 155671 1 19 SCREW, 3/8 - 16 X 1/2 HEX HEAD CAP 156030 2 20 KNOB, TRI PLASTIC MK-660 1 - 1/2 156770-02 1 21 SCREW, HEX HD 1/4_20 X 1-1/4 157145 1
16 CLAMP, HOSE 1/2 - 3/4 154394 1 17 SHAFT, 12.88 PIVOT 155530 1 18 PLATE, PRESSURE 155671 1 19 SCREW, 3/8 - 16 X 1/2 HEX HEAD CAP 156030 2 20 KNOB, TRI PLASTIC MK-660 1 - 1/2 156770-02 1 21 SCREW, HEX HD 1/4_20 X 1-1/4 157145 1
17 SHAFT, 12.88 PIVOT 155530 1 18 PLATE, PRESSURE 155671 1 19 SCREW, 3/8 - 16 X 1/2 HEX HEAD CAP 156030 2 20 KNOB, TRI PLASTIC MK-660 1 - 1/2 156770-02 1 21 SCREW, HEX HD 1/4_20 X 1-1/4 157145 1
18 PLATE, PRESSURE 155671 1 19 SCREW, 3/8 - 16 X 1/2 HEX HEAD CAP 156030 2 20 KNOB, TRI PLASTIC MK-660 1 - 1/2 156770-02 1 21 SCREW, HEX HD 1/4_20 X 1-1/4 157145 1
19 SCREW, 3/8 - 16 X 1/2 HEX HEAD CAP 156030 2 20 KNOB, TRI PLASTIC MK-660 1 - 1/2 156770-02 1 21 SCREW, HEX HD 1/4_20 X 1-1/4 157145 1
20 KNOB, TRI PLASTIC MK-660 1 - 1/2 156770-02 1 21 SCREW, HEX HD 1/4_20 X 1-1/4 157145 1
21 SCREW, HEX HD 1/4_20 X 1-1/4 157145 1

22 TAG. SERIAL NUMBER. BI ANK 157500-RW 1
==
23 STOP, CUTTING HEAD 157728 1
24 DRIVE SCREW, #7 X 5/16 ROUND HEAD 157849 2
25 CASTING, POST, PRO24 OFFSET-COMP 158405 1
26 ASSY, DC CUTTING HD, MK-101PRO 158481 1
27 KNOB, RUBBER, 1/4 - 20 X 3/4" LONG 159428-1 4
28 PROTRACTOR, 90 DEG 159429 1
29 RIP GUIDE, LARGE DIE CAST (COMP) 159751-RW 1
30 GUARD, SPLASH 160310 1
31 MK-225 10 X 050 X 5/8 4 MM SAWS 160593 1
32 SPACER, 5/8 X .385 X 1.4 160654 2
33 CLAMP, PUMP HOLDING 162054 1
34 ASSY, PORTABLE STAND, JCS 169218 1
35 ASSY, TABLE, PRO-24 JCS 169220 1

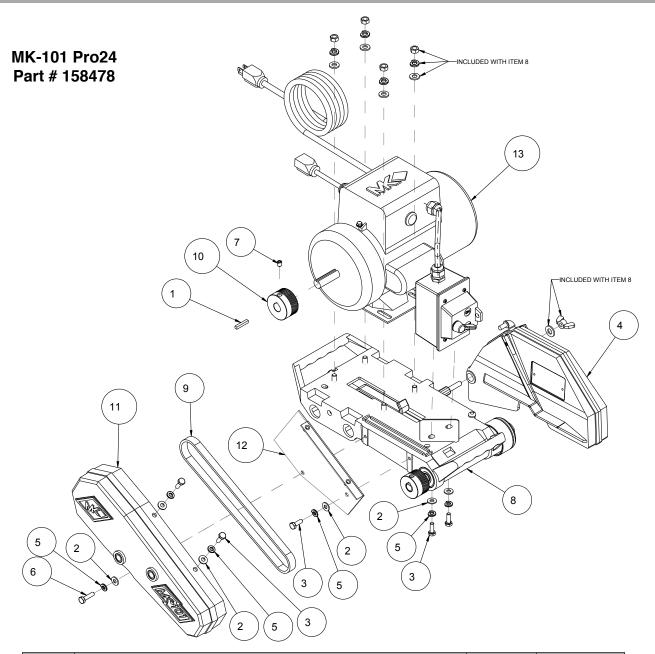
JCS Portable Stand Part # 169218



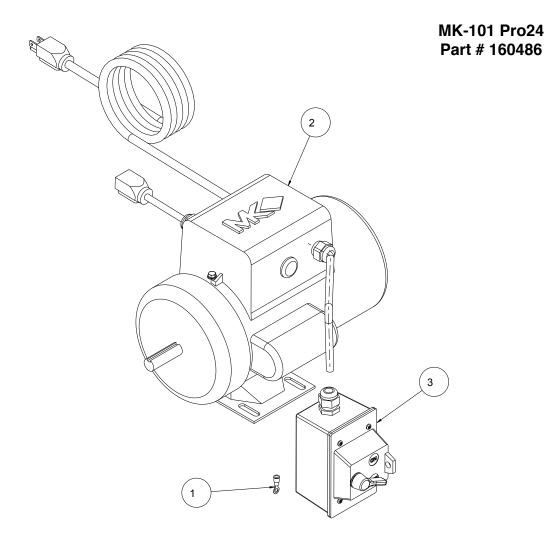
Item	Description	Part#	Qty
1	WASHER, FLAT, SAE, 3/8	150923	8
2	WASHER, FLAT, SAE, 5/16	151754	10
3	NUT, 3/8 16 NYLOK HEX	152505	4
4	SCREW, 5/16 - 18 X 1 HEX HEAD MACHINE	152520	2
5	NUT, HEX, 8 -32	153549	2
6	SCREW, 5/16 -1 8 X 2 HEX HEAD 155494		2
7	WHEEL, REAR 8"	155986	2
8	NUT, HEX, NYLK, 5/16 - 18	158289	5
9	SCREW, HEX HD, 3/8 - 18 X 4 - 1/4	158604	2
10	RIVET, DOME, 5/32 X .338	158805	4
11	KNOB, RUBBER, 1/4 - 20 X 3/4" LONG BLUE	159428-1B	1
12	KNOB, RUBBER, 1/4 - 20 X 3/4" LONG	159428-1G	1
13	STOP, RUBBLE BUMPER	159855	2
14	NUT, HEX, HYL, 1/4 -20	159857	4
15	WELDMENT, REAR SUPPORT	160693	1
16	PLATE, SPRING	160694	2
17	FITTING, SPRING, GAS, 1 - 1/4"	160695	4
18	SPRING, GAS, 600N STABILOUS	160696	2
19	SPRING, 1/2 X .040 X 1.75"	160697	2
20	WELDMENT, FRONT SUPPORT	160700	1
21	SCREW, SHOULDER, 5/16 X 3/4	160726	4
22	PLUG, PLASTIC, 1 SQ - 14-20 GA	160727-1	2
23	PLUG, PLASTIC, 1 SQ - 10-14 GA	160727-2	6
24	SPACER, 3/4 X 3/8 X 2 - 1/2	160728	2
25	RIVET, CLOSE END, 3/16, DOME STYLE 160729-		2
26	SPACER, 1/2 X 5/16 X 1 - 1/8	160732	2
27	CASTER, SWIVEL, 3 - 3/8 - 16 STEM 16073		2
28	WELDMENT, VERTICAL SUPPORT		1
29	PIN, LOCKING 160936		1
30	RING, RETAINING, .375 X .035	161171	3
31	PIN, LOCKING (WHEEL)	162051	1
32	SPRING, .600X .045 X 2.25	162052	1
33	RING, RETAINING, .500X .042	162053	1
34	PIN, LOCKING (FRAME)	162055	1
35	CAP, VINYL, 1/2" - 9/16 X .75	162057	3
36	LATCH, FRONT SAFETY	162540	1
37	SCREW, SHOULDER, 5/16 X 2	162555	1
38	SCREW, BTTN, ALN, CAP, #8 - 032 X 3/4		2
39	SPRING, EXTENSION, .25 X .94 X .02 162558		1
40	WELDMENT, FRAME	168827	1



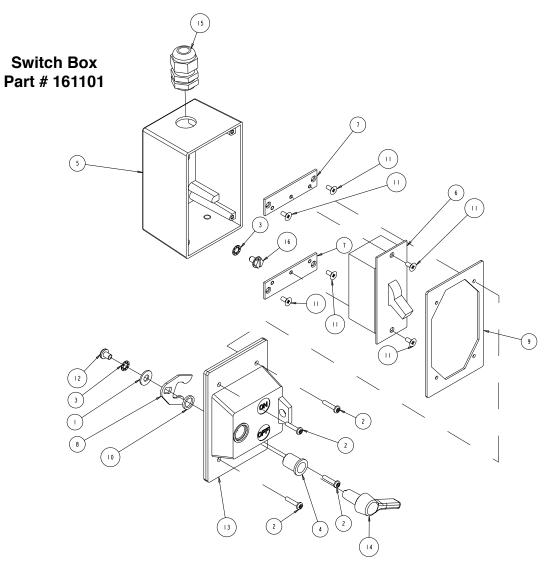
Item	Description	Part#	Qty		
1	CASTING, 101/990 LNR BRG MT-COM 135855				
2	SCREW, HEX HD, 5/16 - 18 X 1 151743				
3	WASHER, LOCK, SPLIT, 5/16	151747	6		
4	WASHER, FLAT, SAE, 5/16	151754	7		
5	ASSEMBLY, ROLLER WHEEL	151756	1		
6	SPACER, GUIDE BAR COVER, COMMON 152393		2		
7	SCREW, 5/16 - 187 X 1/2 HEX HEAD MACHINE 152473		1		
8	COVER, 3/4 X 37 GUIDE BAR 153219		1		
9	BAR, 3/4 X 37 LINEAR GUIDE, 101 153492		1		
10	SCREW, 1/4 - 20 X 5/16 SOCKET HEAD SET	154223	2		
11	SCREW, 1/4 - 20 X 1/2 SOCKET HEAD SET	155804	1		
12	TABLE, PRO24, OVERMOLD (COMP) 161182		1		
13	TABLE, EXTENSION (COMP) 162075		1		
14	BRACKET, TABLE STOP	169222	1		



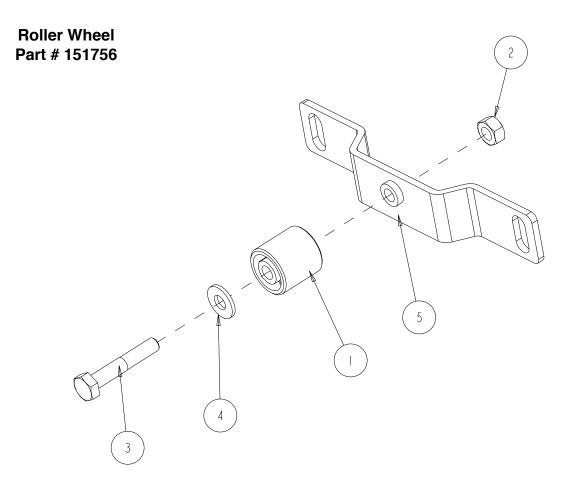
Item	Description	PART #	QTY.		
1	KEY, 3/16 SQ X 1 - 1/8 150344				
2	WASHER, FLAT, SAE, 1/4 151915				
3	SCREW, HEX HD, 1/4 - 20 X 3/4 152370				
4	ASSY, BLADE GUARD, 101	152582	1		
5	WASHER, LOCK, SPLIT, 1/4 152591		6		
6	SCREW, HEX HD, TAP, 1/4 - 20 X 1 152676		1		
7	SCREW, 5/16 - 18 X 3/8 SOCKET HEAD SET 157083		1		
8	ASSY, SUB, CTTG HEAD MK-101 158191		1		
9	BELT, 6J260 158194		1		
10	PULLEY, 6J19 X 5.8 BORE 158199		1		
11	CASTING, 101 BLET GUARD - COMP 158319-01		1		
12	BRACKET, INNER BELTGUARD 158611		1		
13	ASSY, MTR, 1-1/2 HP 120V 60HZ	160486	1		



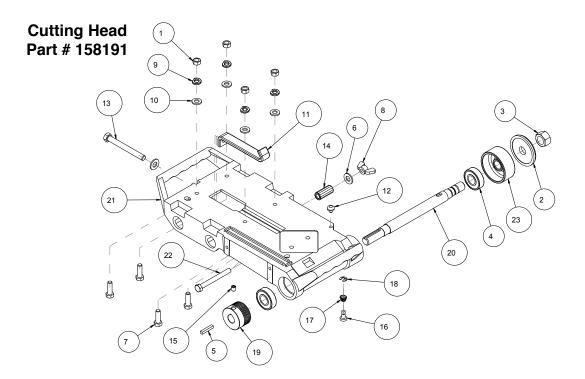
Item	Description	Part#	Qty
1	TERMINAL, 16 -14 AWG X #10 RING	154540	1
2	MTR, 1- 1/2 HP 120V 60HZ	160484	1
3	ASSY, SWITCH BOX, 30AMP, LIF11	161101	1



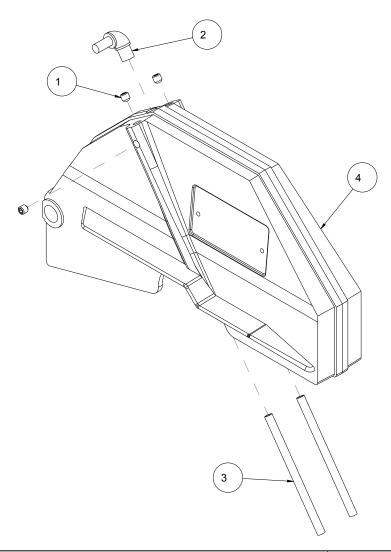
Item	Description	Part#	Qty
1	WASHER, #10 SAE FLAT	154369	1
2	SCREW, PAN HD PHIL 6 - 32 X 5/8	157393	4
3	WASHER #10, INTERNAL TEETH	158336	2
4	BUSHING, SWITCH, 30 AMP	158799	1
5	BOX, 30A SWITCH (COMP)	159487	1
6	SWITCH, 30 AMP MOTOR CONTROLLER 159488		1
7	PLATE, MOUNTING, SWITCH 159489		2
8	LEVER, ON/OFF, 30 AMP SWITCH 15		1
9	GASKET, COVER, 30 AMP SWITCH 15		1
10	SEAL, LEVER, 30 AMP SWITCH 159492		1
11	SCREW, FLAT HD PHIL 6 - 32 X 5/16 159493		6
12	SCREW, PAN HD PHIL 10 24 X 5/16 159494		1
13	COVER, 30A SWITCH (COMP) 159539		1
14	LEVER, ACTUATOR (COMP) 159539		1
15	STRAIN RELIEF, HEYCO 3213 159582		1
16	SCREW, HEX HD FL 10 24X 5/16 159597		1



Item	Description	Part#	Qty
1	WHEEL, ROLLER	151799	1
2	NUT, 1/4 - 20 HEX	151893	1
3	BELT, MICRO-V, 260J6	151914	1
4	WASHER, 1/4 SAE FLAT	151915	1
5	BRACKET, ROLLER WHEEL	154021	1



Item	Description	Part#	Qty
1	NUT, HEX, 5/16 - 18	101196	4
2	FLANGE, OUTER 2-3/8 135830		1
3	NUT, HEX, 5/8 - 18 135848		1
4	BEARING, BALL, 17 X 40 X 12MM	137711	2
5	KEY, 3/16 SQ X 1 - 1/8	150344	1
6	WASHER, 3/8 SAE FLAT	150923	2
7	SCREW, HEX HD, 5/16 - 18 X 1	151743	4
8	NUT, WING, NYLK, 5/16 - 18	151746	1
9	WASHER, 5/16 SPLIT LOCK	151747	4
10	<u> </u>		4
11			1
12	BUMPER, RUBBER, 1/2 DIA	152674	1
13			1
14			1
15			1
16	BUTTON, SHAFT LOCK	158200	1
17	SPRING, BLADE SHAFT LOCK	158201	1
18	RING, RETAINING, 1/4 E-STYLE	158202	1
19	PULLEY, 6J17 X 5/8 BORE 158214		1
20	SHAFT, BLADE 158222		1
21	CASTING, 10" CUTTING HEAD - COMP	158224	1
22	SCREW, HEX HD, TAP, 5/16 - 18 X 3	162473	1
23	FLANGE, Ø 2- 3/8 INNER	162758	1



Item	Description	Part#	Qty
1	SCREW, 5/16 - 18 X 1/2 SOCKET HEAD SET	152607	3
2	ELBOW, 1/8 MNPT X 1/4 BARB 90DEG	154652	1
3	TUBE, WATER	155389	2
4	CASTING, 101 BLD GUARD-DC-COMP	162481	1

ACCESSORIES

ITEM	NUMBER	DESCRIPTION	
1	137166	MK-200 10" x .060 x 5/8" Premium grade tile blades for fast, smooth, chip-free	
2	128074	MK-215 18" x .060 x 5/8" Supreme grade diamond blade for hard materials	
3	153252	MK-315 10" x .080 x 5/8" Supreme super hi-rim diamond blade	
4	134577-MK	Dual 45° Flat Angle Guide	
5	153201-MK	45° Bullnose Miter	
6	134569-MK	90° Protractor	
7	152792	Dressing Stone	
8	152610	Ground Fault Circuit Inter- rupter	HARAS TO SERVICE AND ADDRESS OF THE PARTY OF

ORDERING INFORMATION

You may order MK Diamond products through your local MK Diamond distributor or, you may order direct from MK Diamond.

When ordering direct from MK Diamond, please have the following information ready before calling:

- · The Model Number of the saw
- The Serial Number of the saw
- Where the saw was purchased and when
- The Part Number for the part(s) being ordered
- The Part Description for the part(s) being ordered

NOTE: There is a \$25.00 minimum order when ordering direct from MK Diamond. A \$5.00 charge will be added to orders having a net billing value under \$50.00. All purchases must be made using VISA, MasterCard or American Express.

All parts may be ordered by calling toll free to $-800\ 421\text{-}5830$ or 310 539-5221 and asking for Customer Service. For technical questions, call $-800\ 474\text{-}5594$.

RETURN MATERIALS POLICY

To expedite the service relative to the return of a product purchased through MK Diamond, please observe the following:

NOTE: When returning all items, they must have been purchased within the previous twelve (12) months.

- Have the Model Number of the saw
- Have the Serial Number of the saw
- Have the location of where the saw was purchased
- Have the date when the saw was purchased
- Contact Customer Service for approval to return the item(s)
- Obtain a Returned Goods Number (RGA) authorizing the return
- Follow the packaging instructions in the following section
- Ensure your item(s) are prepaid to the destination

For returned items, call toll free to – 800 421-5830 or 310 539-5221 and ask for Customer Service. For technical questions, call – 800 474-5594 or 310 257-2845.

PACKAGING INSTRUCTIONS

- Remove the Cutting Head and Support Angle Assembly
- Dry the saw before shipping
- When packing, include the following: Saw, Diamond Blade, Blade Guard and Support Angle Assembly and Adjustable Cutting Guide (Other Accessories are not required)
- Package the unit in its original container or one of comparable size (do not ship the unit partially exposed)
- Ensure all parts are secured in the packaging to prevent moving

<u>AUTHORIZED SERVICE CENTERS</u>

For quicker repair time, you may contact MK Diamond Customer Service, toll free, at 800 421-5830 or 310 539-5221 for the Authorized Service Center closest too you or visit our web site at www.mkdiamond.com. For technical questions, call – 800 474-5594.

CONTACT:

Please contact MK Diamond Products, Inc. Customer Service Department with any questions you might have regarding distributors, parts or service.

Telephone: (800) 421-5830

Fax: (310) 539-5158

E-mail: Customer Service@MKDiamond.com

Customer Service Hours: Monday through Friday, 6AM-4PM PST

MK Diamond Products, Inc. 1315 Storm Parkway Torrance, CA 90501

MK DIAMOND PRODUCTS, INC. LIMITED WARRANTY

MK DIAMOND PRODUCTS, INC. will guarantee every machine they build, to be free from defects in material and workmanship for (1) one year from date of purchase. The obligation of MK DIAMOND PRODUCTS, INC. under this warranty is limited to the repair or replacement of any parts which, under normal use, prove to be defective in material or workmanship. The parts involved or the unit in question should be returned to MK DIAMOND PRODUCTS, INC. or to a point designated by us, transportation prepaid.

This warranty does not obligate us to bear the cost of labor or transportation charges in connection with replacement or repair of defective parts. Likewise, it shall NOT apply to any unit which has been subjected to misuse, neglect or accident. This warranty does NOT apply to any machine which has been repaired or altered outside our factory.

This warranty does NOT obligate MK DIAMOND PRODUCTS, INC., with respect to items not of our manufacture, such as engines, motors, hydraulics, etc., which are subject to their own guarantees and warranties.

We shall in no event be liable for consequential damages or contingent liabilities arising out of failure of any equipment or parts to operate properly.

© COPYRIGHT 2012, MK DIAMOND PRODUCTS, INC. ALL RIGHTS RESERVED.

The MK Diamond logo is a registered trademark of MK Diamond Products, Inc. and may not be used, reproduced, or altered without written permission. All other trademarks are the property of their respective owners and used with permission.

MK Diamond may have patents, applications, trade marks, copyrights of other intellectual property right covering this product in this document.

This manual MUST accompany the equipment at all times. This manual is considered a permanent part of the equipment and should remain with the unit if resold.

The information and specifications included in this publication were in effect at the time of approval for printing.

NOTES

NOTES

MK-101 Pro24 JCS OWNERS MANUAL & OPERATING INSTRUCTIONS



MK Diamond Products, Inc. 1315 Storm Parkway Torrance, CA 90501

Toll-Free: (800) 421-5830 Phone: (310) 539-5221 Fax: (310) 539-5158 www.mkdiamond.com